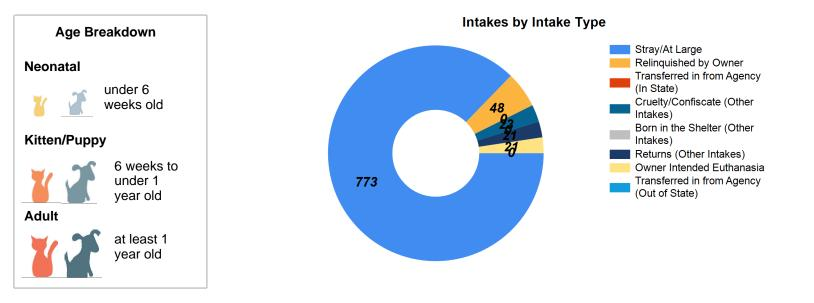
December 2019 Monthly Report



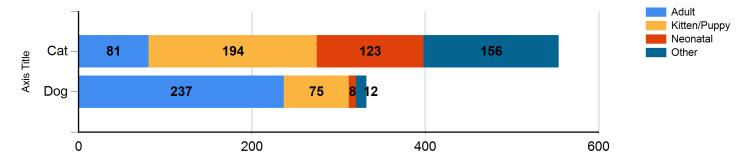


December 2019 Intakes

	Cat				Dog				
		X	¥	V		3	35	3	
Intake Categories	Other	Neonatal	Kitten	Adult	Other	Neonatal	Puppy	Adult	Total
Stray/At Large	156	114	162	70	12	8	59	192	773
Relinquished by Owner	0	3	28	1	0	0	3	13	48
Transferred in from Agency (In State)	0	0	0	0	0	0	0	0	0
Cruelty/Confiscate	0	3	2	0	0	0	8	10	23
Born in the Shelter	0	0	0	0	0	0	0	0	0
Returns	0	3	2	2	0	0	4	10	21
Owner Requested Euthanasia	0	0	0	8	0	0	1	12	21
Transferred in from Agency (Out of State)	0	0	0	0	0	0	0	0	0
	156	123	194	81	12	8	75	237	886

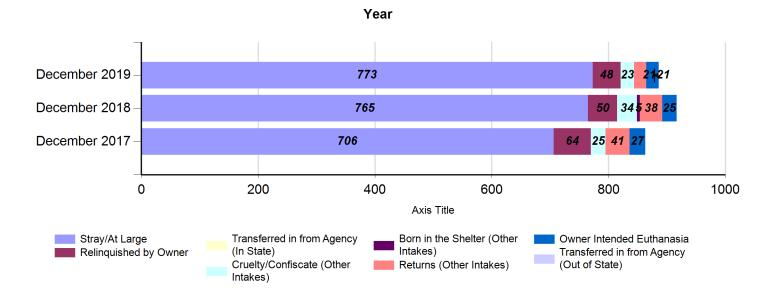


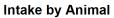
Intakes by Age Breakdown

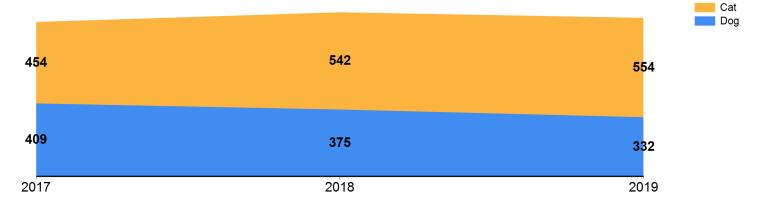


December 2017 to 2019 Intakes

	December 2017			December 2018			December 2019		
Intake Categories	Cat	Dog	Total	Cat	Dog	Total	Cat	Dog	Total
Stray/At Large	389	317	706	490	275	765	502	271	773
Relinquished by Owner	40	24	64	28	22	50	32	16	48
Transferred in from Agency (In State)	0	0	0	0	0	0	0	0	0
Cruelty/Confiscate	2	23	25	0	34	34	5	18	23
Born in the Shelter	0	0	0	0	5	5	0	0	0
Returns	16	25	41	13	25	38	7	14	21
Owner Requested Euthanasia	7	20	27	11	14	25	8	13	21
Transferred in from Agency (Out of State)	0	0	0	0	0	0	0	0	0
	454	409	863	542	375	917	554	332	886

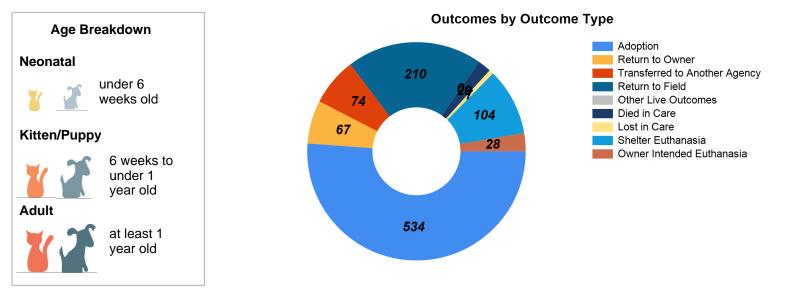




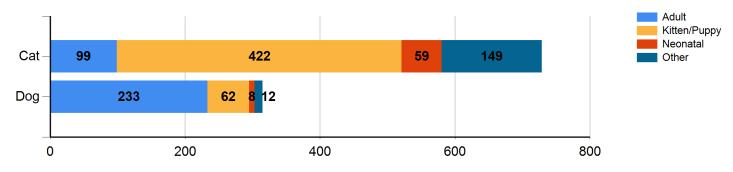


December 2019 Outcomes

	Cat								
		¥	¥	V		35	3	3	
Outcome Categories	Other	Neonatal	Kitten	Adult	Other	Neonatal	Puppy	Adult	Total
Adoption	1	16	332	23	0	0	41	121	534
Return to Owner	0	0	2	2	10	0	8	45	67
Transfer	0	15	6	16	0	8	9	20	74
Return to Field	144	0	40	26	0	0	0	0	210
Deceased	0	14	3	0	1	0	1	1	20
Lost in Care	3	2	2	0	0	0	0	0	7
Humane Euthanasia	1	12	37	32	1	0	3	46	132
	149	59	422	99	12	8	62	233	1044

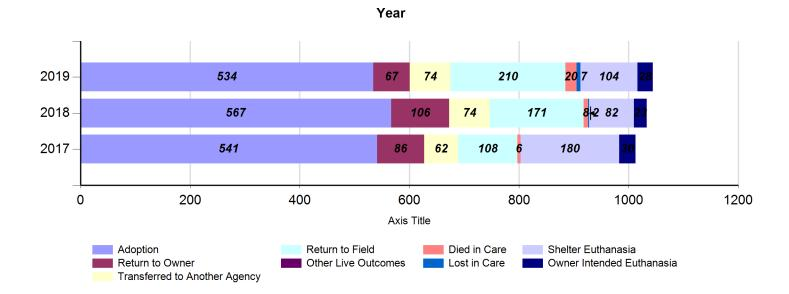


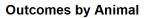
Outcomes by Age Breakdown

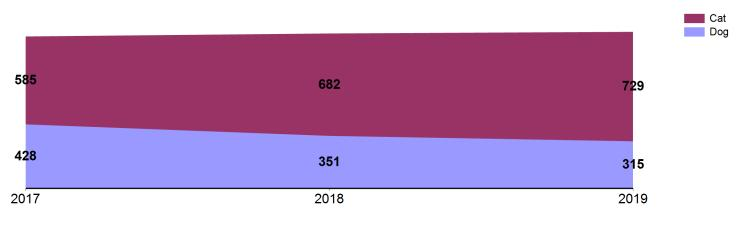


December 2017 to 2019 Outcomes

Live Release Rat	De	cember 201	17	Dee	cember 20	18	Dee	19	
Outcome Categories	Dog	Cat	Total	Dog	Cat	Total	Dog	Cat	Total
Adoption	199	342	541	169	398	567	162	372	534
Return to Owner	84	2	86	96	10	106	63	4	67
Transfer	44	18	62	52	22	74	37	37	74
Return to Field	0	108	108	0	171	171	0	210	210
Other Live Outcomes	0	0	0	0	0	0	0	0	0
Deceased	0	6	6	1	7	8	3	17	20
Lost in Care	0	0	0	0	2	2	0	7	7
Humane Euthanasia	101	109	210	33	72	105	50	82	132
	428	585	1013	351	682	1033	315	729	1044





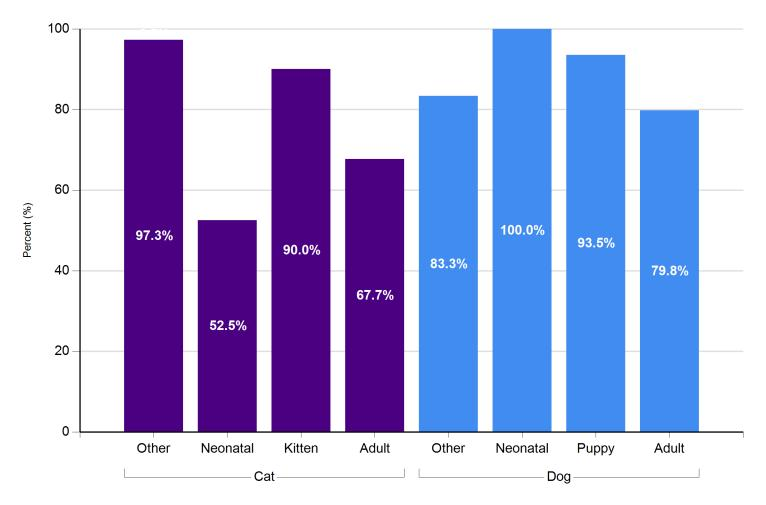


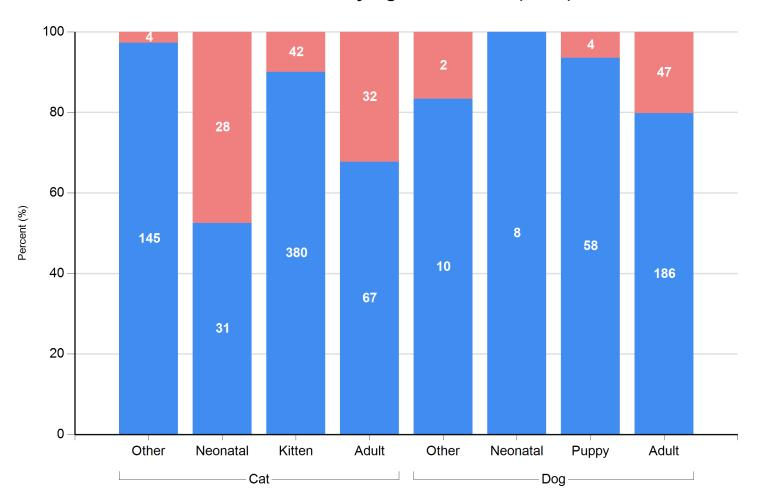
December 2019 Live Release Rate

Total Live Release Rates

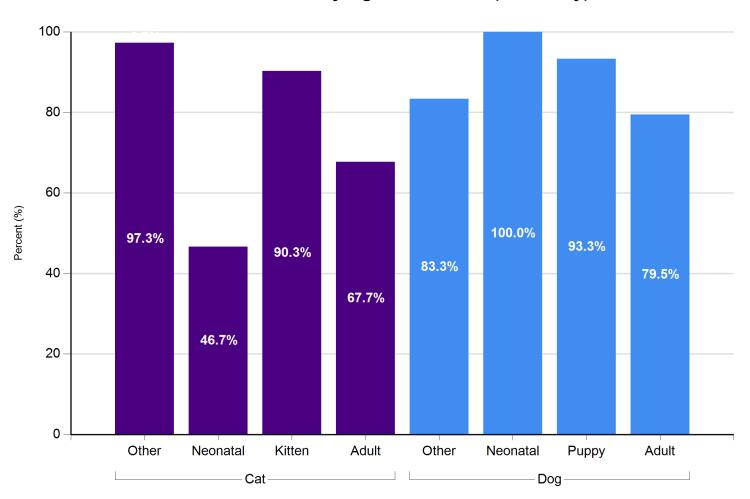


Live Release Rates by Age Breakdown (Total)

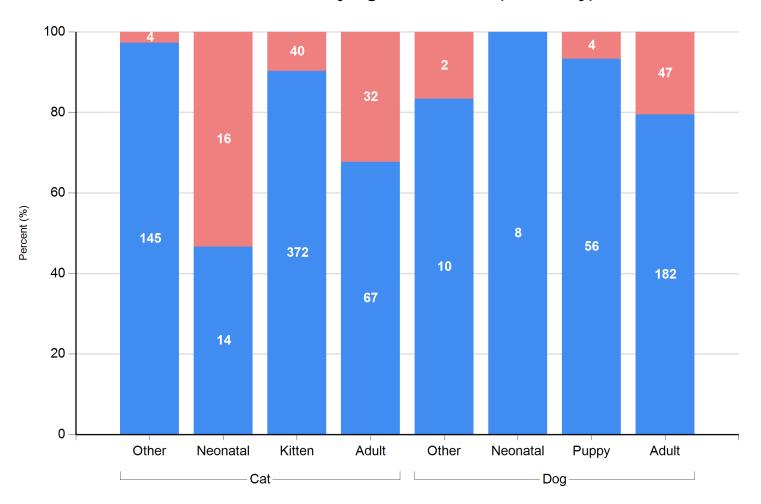




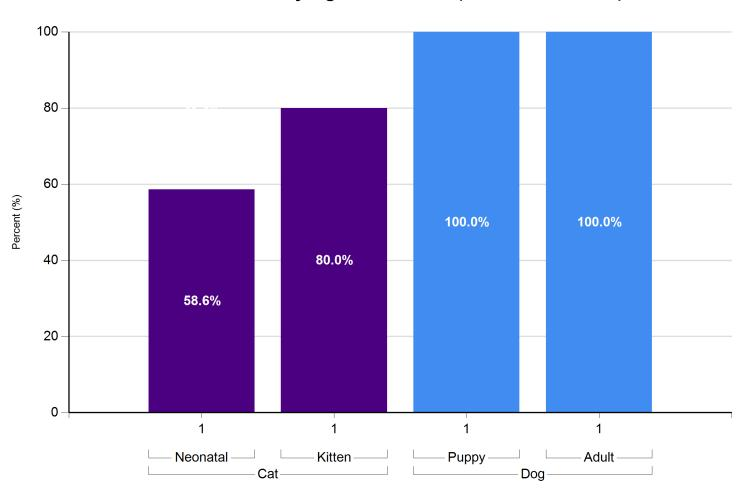
Live Release Rates by Age Breakdown (Total)



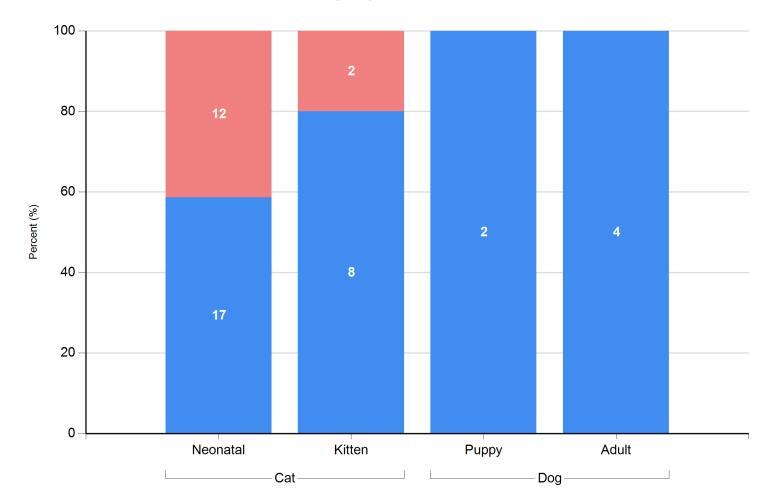
Live Release Rates by Age Breakdown (In Facility)



Live Release Rates by Age Breakdown (In Facility)



Live Release Rates by Age Breakdown (From Foster Care)



Live Release Rates by Age Breakdown (From Foster)

Live Release Rate Formula: Live Outcomes / Total Outcomes